

Fernview Drive, Holcombe Brook, Bury, Lancashire BL0 9XG





Features

- A WELL PRESENTED THREE BEDROOM
 SEMI-DETACHED FAMILY HOME
- FLAGGED DRIVEWAY & DETACHED GARAGE
- SOLD WITH NO CHAIN
- SPACIOUS LOUNGE WITH FEATURE LOG BURNING STOVE
- EXTENDED DINING ROOM
- FITTED KITCHEN & ENTRANCE HALLWAY

- SITUATED ON A QUIET FAMILY ESTATE
 IN HOLCOMBE BROOK
- CLOSE TO ALL LOCAL AMENITIES AND TRANSPORT LINKS
- WELL MAINTAINED FRONT AND REAR GARDENS WITH PATIO AREA
- EPC Rating D
- PLANNING PERMISSION PREVIOUSLY GRANTED
- VIEWING HIGHLY RECOMMENDED AND STRICTLY BY APPOINTMENT VIA OUR RAMSBOTTOM OFFICE, INDEPENDENT MORTGAGE ADVICE AVAILABE IF REQUIRED

Summary of Property

*** SUPERBLY PRESENTED THREE BEDROOM EXTENDED SEMI-DETACHED PROPERTY IN HOLCOMBE BROOK IN THE CATCHMENT AREA FOR WOODHEY HIGH SCHOOL ** LARGE DRIVEWAY & GARAGE ** LARGE OPEN PLAN DINING KITCHEN ** If you're seeking a beautifully renovated home that's ready to move into, this property is a must-see! The current owners have maintained it to an exceptional standard, making it deserving of your immediate attention. The accommodation briefly includes: an inviting entrance hallway leading to a spacious lounge featuring a stunning log-burning stove and surround. Adjacent to the lounge is a tastefully designed kitchen/dining area, complete with a range of base and eye-level units, which seamlessly flows into an extended, separate dining room. Upstairs, you'll find two generously sized double bedrooms, a single bedroom, and a sleek, modern family bathroom with a three-piece suite. This property is conveniently located near a range of local amenities, including shops, schools, and leisure facilities. Ramsbottom village is within walking distance, offering an array of pubs, bars, and restaurants. Viewings are highly recommended, as we anticipate significant interest. All viewings are strictly by appointment only. Independent mortgage advice is available upon request.

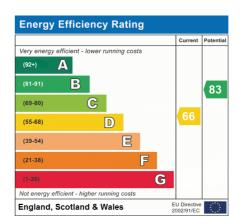
Tenure: Freehold

Local Authority/Council Tax: Bury Council: C Annual Amount:£2034.48 Approx.

Flood Risk: Very Low

Broadband availability: Ultrafast: Download: 1139Mbps Upload: 104Mbps

Mobile Coverage: EE - Limited, Vodafone - Limited, Three - Limited, O2 - Limited



Local Authority

Bury Council Band C

Tax Band Amount: £2034.48

Room Descriptions

Ground Floor

Entrance Hallway

UPVC double glazed front door and window, radiator, ceiling point, under stairs cupboard and stairs leading to the first floor landing.

Lounge

UPVC double glazed front window, radiator, feature log burning stove with feature surround, TV point, chimney spotlights and ceiling point.

Kitchen

A range of wall and base units with complimentary worksurface, double electric oven, five ring gas hob with extractor unit above, one and a half bowl sink unit with drainer, plumbed for dishwasher and washing machine, part tiled walls, Combi boiler, laminate flooring, ceiling point and UPVC double glazed rear window.

Extended Dining Room

UPVC double glazed window and UPVC double glazed rear door, radiator, laminate flooring and ceiling point.

First Floor

Landing

UPVC double glazed side window, ceiling point and loft access.

Bedroom One

UPVC double glazed front window, fitted wardrobes and units, radiator and ceiling point.

Bedroom Two

UPVC double glazed rear window, radiator and ceiling point.

Bedroom Three

UPVC double glazed rear window, radiator, fitted wardrobes and ceiling point.

Family Bathroom

A modern three-piece white bathroom suite comprising of a tiled bath with mixer tap, shower above, glass shower screen, wash hand basin with storage cupboard underneath, low level WC, radiator, part tiled walls, tiled flooring, ceiling spotlights, storage cupboard and UPVC double glazed front window.

Outside

Garage

A detached brick garage with manual up and over garage door, UPVC double side window, power points, and ceiling point.

Gardens & Parking

Front: A flagged driveway for ample off road parking, lawn area and well established borders and shrubs.

Rear: A large flagged patio area, well established borders and shrubs, low maintenance pebbled area, fence panel surround and gated access to the front.

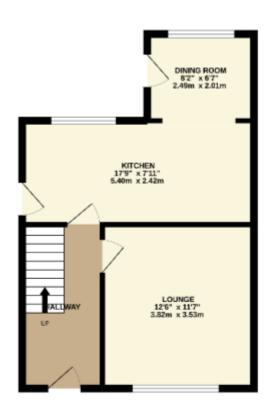


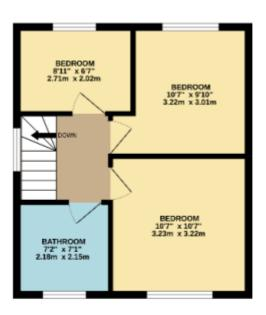




GROUND FLOOR 416 sq.ft. (38.7 sq.m.) approx.

1ST FLOOR 362 sq.ft. (33.7 sq.m.) approx.





TOTAL FLOOR AREA: 778 sq.ft. (72.3 sq.m.) approx.

While every silvents has been readed in ensure the extra region the Register curbaned here, there is made in ensure the extra region to the Register curbaned has been for an electric extra and any other than a region content and no majoritating is taken for an electric extra region and the extra region of the extra region and the extra region

General Disclaimer

Every care has been taken with the preparation of these Sales Particulars but complete accuracy cannot be guaranteed. If there is any point which is of particular importance to you, we will be pleased to check the information for you. These Particulars do not constitute a contract or part of a contract.

All measurements quoted are approximate.

Fixtures, Fittings & Appliances
The Fixtures, Fittings & Appliances have not been tested, therefore no guarantee can be given that they are in working order.