

Tottington Road, Woolfold, Bury, Lancashire BL8 1UB





Features

- **FARMIAND**
- WELL PRESENTED TWO BEDROOM STONE TERRACE
- SPACIOUS LOUNGE
- VESTIBULE
- MODERN FITTED DINING KITCHEN
- STUNNING VIEWS TO REAR OVER
 CONTEMPORARY 3 PIECE FAMILY **BATHROOM FAMILY BATHROOM**
 - FULLY DOUBLE GLAZED & GAS **CENTRAL HEATING**
 - ON ROAD PARKING
 - ENCLOSED REAR YARD
 - VIEWING HIGHLY **RECOMMENDED AND STRICTLY** BY APPOINTMENT VIA OUR RAMSBOTTOM OFFICE

Summary of Property

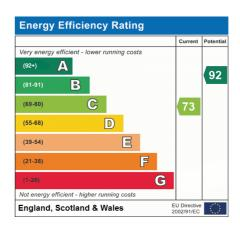
** MODERN TWO BEDROOM STONE MID-COTTAGE WITH SOUTHERLY OPEN VIEWS OVER FARMLAND ** STUNNING FAMILY BATHROOM ** PRIVATE ENCLOSED REAR ** A beautifully presented two-bedroom stone terrace home, perfectly situated between Bury and Tottington town centres, offering stunning views over adjacent farmland to the rear. Ideally located within walking distance of local schools, shops, and amenities, as well as scenic nature walks, this home is perfect for first-time buyers or those seeking a move-in-ready property with no work required. The property comprises of a vestibule, spacious lounge, modern fitted kitchen/diner. The first floor has two good sized bedrooms and a stunning three piece white bathroom suite. Externally, the property features a rear enclosed yard, ideal for outdoor seating. Additional benefits include full double glazing and gas central heating. Viewing is highly recommended, as interest is expected to be strong. Viewings are strictly by appointment only via our Ramsbottom office.

Tenure: Freehold

Local Authority/Council Tax: Bury Council: B Annual Amount:£1780.17 Approx.

Flood Risk: Very Low

Broadband availability: Superfast: Download: 1000Mbps Upload: 1000Mbps



Local Authority

Bury Council Band B Tax Band Amount: £1780.17

Room Descriptions

Ground Floor

Vestibule

UPVC front door and ceiling point.

Lounge

4.18m x 4.10m (13' 9" x 13' 5") UPVC double glazed front window, double radiator, TV point, meter cupboard and ceiling point.

Dining Kitchen

 $4.18 \text{m} \times 2.75 \text{m}$ (13' 9" x 9') Modern complementary wall and base units, one and a half sink drainer with mixer tap, four ring gas hob with electric oven, plumbed for washer/dryer, housed combi boiler, tiled flooring, stairs to first floor, uPVC double glazed frost panel door to rear, uPVC double glazed window to rear and ceiling point.

First Floor

Landing

Ceiling point.

Bedroom One

3.73m x 2.89m (12' 3'' x 9' 6'') uPVC double glazed window to front, carpet, double radiator, TV point and ceiling point.

Bedroom Two

 $2.93 \text{m} \times 1.93 \text{m}$ (9' 7" \times 6' 4") UPVC double glazed leaded window to rear, carpet, radiator and ceiling point.

Family Bathroom

Modern three piece white suite comprising of a W.C, wash hand basin and bath with overhead plumbed shower and shower screen. Part tiled walls, heated towel rail, storage cupboard, ceiling point and UPVC double glazed frost window to rear.

Outside

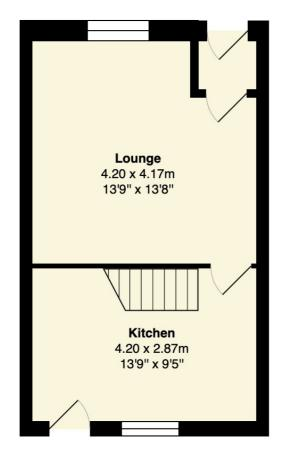
Yard

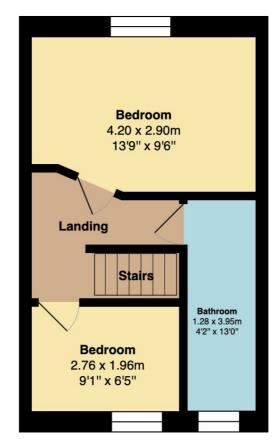
Enclosed rear yard paved with a dry stone wall surround backing onto farmland.











Ground Floor Area: 29.9 m² ... 322 ft²

First Floor Area: 29.5 m² ... 317 ft²

Total Area: 59.4 m² ... 640 ft²

General Disclaimer

Every care has been taken with the preparation of these Sales Particulars but complete accuracy cannot be guaranteed. If there is any point which is of particular importance to you, we will be pleased to check the information for you. These Particulars do not constitute a contract or part of a contract.

All measurements quoted are approximate.

Fixtures, Fittings & Appliances
The Fixtures, Fittings & Appliances have not been tested, therefore no guarantee can be given that they are in working order.